

Æ II-E

Diagnose Cars, Trucks, Motorcycles, ATVs/UTVs, Marine, Agricultural and Construction Vehicle Systems



THE POWER OF ONE CONNECTION TO DIAGNOSE ALL VEHICLE SYSTEMS



WHY CHOOSE TEXA DIAGNOSTICS? THE ADDED VALUE OF TEXAINFO WILL MAXIMIZE TECHNICIAN DIAGNOSTIC ABILITY

V D

B

? WEB

GUIDED DIAGNOSIS

Guided Troubleshooting to Locate, Identify and Solve Errors. Compare Solved Cases Based On Symptoms

TECHNICAL BULLETINS

Access Information Documents Archived By Vehicle Complete With Images and Comparative Charts

SOLVED PROBLEMS

Access Diagnostic Databases to Search Registered Troubleshooting Cases and Repair Procedures

iSUPPORT CALL CENTER

Guided Fault Finding Service with Qualified Technical Support Directly From Diagnostic Tool



INFO CONNECT

Access Remote Diagnosis Service to Complete Complex or Uncommon Multi Brand Operations

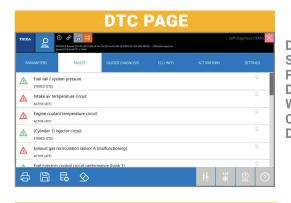
te ਦ

PASSTHRU ASSISTANCE

TEXA Technical Guided Support for ALL Phases of the OE Process Up To The Execution Of Pass Thru

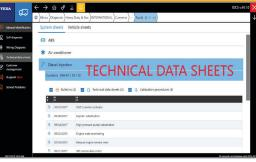


TEXAPACK SOFTWARE ADVANCED DIAGNOSTIC FEATURES + OE LEVEL VEHICLE COVERAGE



Detailed Vehicle System Listed Faults Instantly Display All Errors With Related Codes / Detailed Descriptions

INTERACTIVE DATA SHEETS



Accurate Select Vehicle Info and Instruction Include Performing Manual Service Resets, Overviews of Mecatronic Systems and More

GLOBAL SCAN System San DOX COLORADY - Convector WIDD 16 MM Convector MMP7 APR MMP CALL CALL

Detailed Scan All ECUs with Module List, Live Data and Test Drive Functions

DIAGNOSTIC REPORT

	SELF	SELF-DIAGNOSIS REPORT		
Workshop data				
Company name				
Address -		Province		
City		Postcode	29072	
Telephone number		E-mail		
Operator	Default user			
Vehicle data				
License plate number		VIN		
Make	SUZUKI MARINE	Model	DF140	
Engine type	2044 i.e.	Vehicle ID*	DOHC 16-Value	
Outline	Outboard engine	Period	[/3]	
System	Petrol injection			
	 Identification code referred to the VIN or to the engine code 			
Instrumentation				
SW version	TEXA IDC5 Marine 15.4.0			
VCI serial number	DNFGT002415			
Info ECU				
Engine power	140PS			
ÉCU code	33920-92JP0			
Spec				
Engine type	2045cc. 4 stroke			
Diagnosis code	[0018]			
Version	0			
Engine instance	0			
General test data				

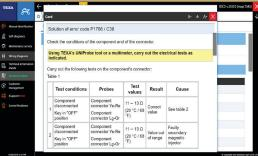
Create, Save & Print A Vehicle System Status Report Based On Data Confirmed From The DTC Page Content

Pre / Post Scan



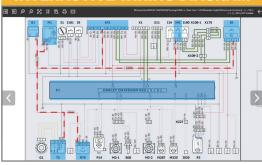
Visual Live Data Representation and Parameters for Many Vehicle Systems Including Engine, ABS, Transmission, Diesel Exhaust, or Many More

NOMINAL VALUES




Tree Diagram / Topology Diagram Or Detailed List To Provide Accurate Descriptions That Help Solve The Specific Error Codes

INTERACTIVE WIRING DIAGRAM



The Animated Graphics Create An Interactive Map With The Flow Of Input and Output Signals To / From The Control Units

REPAIR PROCEDURES



Detailed Guided Instructions and Comprehensive Info Confirming Locations and Specifications for Testing, Service and Repairs



ADAS CALIBRATION

Advanced Resets, Component and System Coding, Bi-Directional Functions, Advanced Testing Include Fuel Pump / Cylinder Cut-Off and More

Advanced Vehicle Coverage and Step By Step Instruction Using ADAS Calibration Equipment for Laser Accurate Virtual Positioning TEXA

S ADAPT TO ANY VEHICLE CONNECTION WHEN OPERATING ALL OF THE TEXA IDC5 LICENSES



DIAGNOSTIC REPORTS - PRE/POST SCAN PDF FILE EASILY PRINTED OR SAVED TO SHOP SYSTEM FOR INSURANCE CARRIER SUBMISSION



409 JOYCE KILMER AVENUE NEW BRUNSWICK, NJ 08901

NORTHAMERICA@TEXA.COM

WWW.TEXAUSA.COM

